

Symbol: FRETAIL

12th December, 2019

To,
Dept. of Corporate Services (CRD)
BSE Limited
Phiroze Jeejeebhoy Towers,
Dalal Street,
Mumbai - 400 001

Listing Department
National Stock Exchange of India Limited
Bandra Kurla Complex,
Bandra East,
Mumbai - 400 051

Scrip Code: 540064

Scrip Code of Debt: 958809 & 958810

Dear Sir / Madam,

Sub.: Revised - Presentation to Analysts / Investors

Further to our letter dated 12th December, 2019, please find enclosed herewith the revised presentation being made to Analysts / Institutional Investors in connection with the Analyst(s) / Institutional Investor(s) Meeting(s) scheduled at Mumbai. You are requested to please ignore the earlier presentation submitted and take this revised presentation on record.

The above revised presentation is being available on Company's website at the URL www.futureretail.co.in.

This may also be treated as disclosure under Regulation 30 and other applicable provisions of SEBI (Listing Obligations and Disclosure Requirements) Regulations, 2015.

The above is for your information and record, please.

Yours faithfully,

For Future Retail Limited

Virendra Samani Company Secretary

Stowner San

Encl.: as above.



Disclaimer



This presentation contains forward-looking statements, which may be identified by their use of words like 'plans', 'expects', 'will', 'anticipates', 'believes', 'intends', 'projects', 'estimates', or other words of similar meaning. All statements that address expectations or projections about the future, including but not limited to statements about the Company's strategy for growth, market position, expenditures, and financial results are forward-looking statements.

Forward-looking statements are based on certain assumptions and expectations of future events. Actual future performance, outcomes and results may differ materially from those expressed in forward-looking statements as a result of a number of risks, uncertainties and assumptions. Although the Company believes that such forward-looking statements are based on reasonable assumptions, it can give no assurance that such expectations will be met. You are cautioned not to place undue reliance on these forward-looking statements, which are based on current views of the Company's management on future events. No representation or warranty (whether express or implied) is given in respect of any information in this presentation.



Table of Contents



I.	Future Group Overview	4
II.	Key Highlights	9
III.	Future Retail Strategy	17
III.	Financial Overview	22









I. Future Group Overview

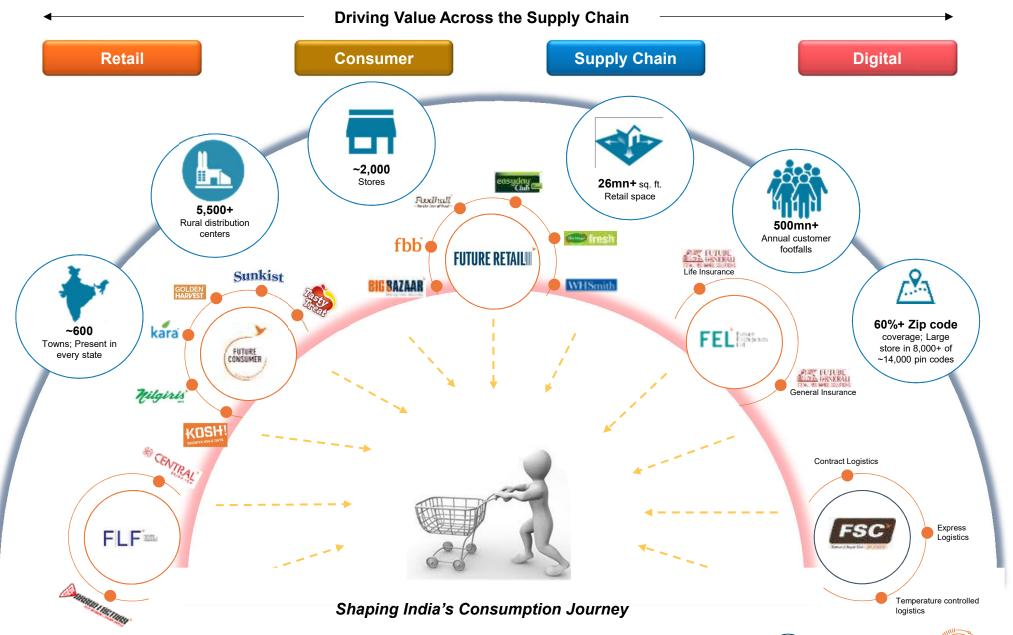






Future Group: A Pioneer of Consumer Branded and Retail Business FUTURE RETAILS

Full ecosystem across the consumption chain









Overview of Future Group Companies



One of the leading players in the Indian consumer products and retail industry with a prominent presence across food, FMCG, apparel, retail, logistics and financial services

FUTURE RETAIL

- Leading Indian retail Company with a focus on distribution of key consumer products categories such as food, FMCG, fashion and household products
- Market cap: INR169bn
- FY19 revenue: INR202bn
- Promoter holding: 47.0%

Key brands



Sq. ft (mn sq. ft.) 16.4

Marquee investors









- Warrants for INR 20bn issued to promoters in Mar'19 (INR 5bn already received in Apr'19)
- Amazon agreed to acquire 49% stake in Future Coupons Private Limited



- Focuses on integrated branded fashion from design to distribution: with a portfolio of brands in fashion space
- Market cap: INR80bn
- FY19 revenue: INR57bn
- Promoter holding: 45.9%

Key brands



Stores	349
Sq. ft (mn sq. ft.)	7.3

Marquee investors









- Raised INR 4.5bn from marquee investors in FY18
- Raised INR 2.5bn in the Lee Cooper business in FY18
- Raised INR 3bn from AION Capital Partners
- Blackstone purchased 6% stake for INR 5.45bn in Jul'19



- Engages in the manufacturing, processing and distribution of fast moving consumer goods, food and processed food products
- Market cap: INR47bn
- FY19 revenue: INR39bn
- Promoter holding: 46.3%

Key brands









Marquee investors









- CDC group in FY18
- Allotted CCD's worth INR 0.7bn to Verlinvest & INR 2.1bn to IFC in May'19
- Preferential allotment of INR 0.7bn to promoters in May'19



- Leading Indian third-party supply chain and logistics service provider
- Market cap: INR19bn
- FY19 revenue: INR12bn
- Promoter holding: 52.4%

Marquee investors

Edelweiss

Nippon Express to acquire

(combination of primary and

22% stake in FSC

secondary)

CAPITAL

GRIFFIN

(2) L&T Mutual Fund

Future Enterprises

- Businesses include insurance, textile manufacturing, supply chain and logistics
- Market cap: INR11bn
- FY19 revenue: INR60bn
- Promoter holding: 50.2%

Key entities





Marquee investors





- Generali, one of the largest European insurance companies, is a partner in insurance business.
- Non-core investments held to be monetized.

Source: Company information, BSE

Note: FY19 revenues represent standalone revenues for FRL and consolidated revenues for the rest; market cap as of 09 Dec, 2019 and store count and sq. ft as of 30 Sep, 2019











One of the largest organized retailer in India with a strong national presence



Efficiency

Depth













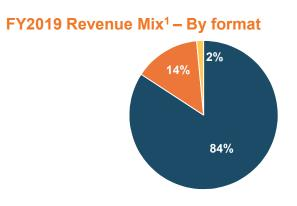






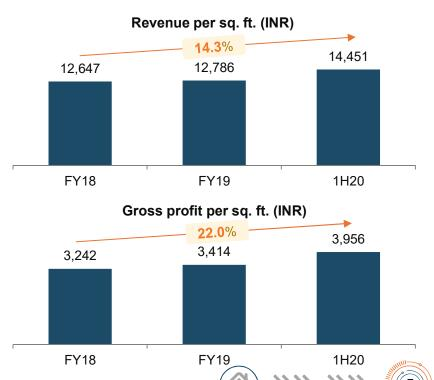


Notes: All data as of Sep-19, unless mentioned otherwise 1 excludes other operating income 2 comprises of Big Bazaar, fbb and Foodhall 3 for FY19 Big Bazaar 4 including 4 Union Territories 5 as of FY19 6 Revenue for H1FY20 considered as 45% of the annual revenue





Large Stores²
 Small Stores
 Others





Food, Fashion and Home

		Formats	# of stores	Area (mn sqft)	# of cities	Commenced Operations	Description	Target Consumer
Large Stores	Hypermarket	BIG BAZAAR	293	12.63	147	2001	Largest hypermarket chain in India	Low-to Mid income
Large Stores	Fashion	fbb	95	1.04	47	2008	Affordable fashion destination	Low-to Mid income
Small Stores	Convenience	easyday fresh WHSmith	1,147 ¹	2.55	344	2015	Neighborhood stores with strong brands	Low-to Mid income
Others	Specialty Retail	@zone [*]	6	0.06	4	2006	Lifestyle electronics retailer	Mid-to-High Income
Others	Gourmet Retail	$F\infty dhall$	9	0.13	4	2011	Premium food brand offering	High Income
		Cumulative	1,550	16.40	432			



Note: All data as of Sep-19









¹ includes 100 WH Smith Stores; ² Excluding HomeTown in FY15-17 for like-to-like comparison





II. Key Highlights







Key Highlights



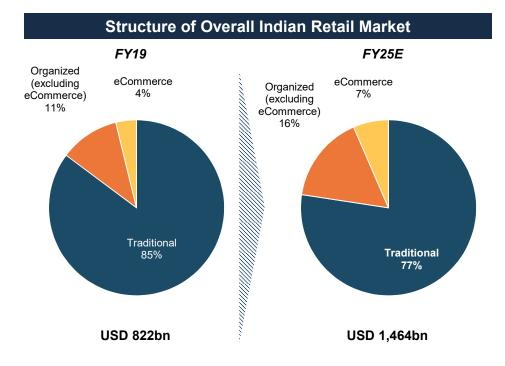


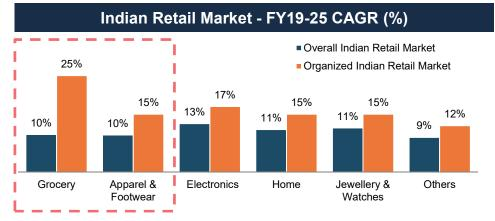


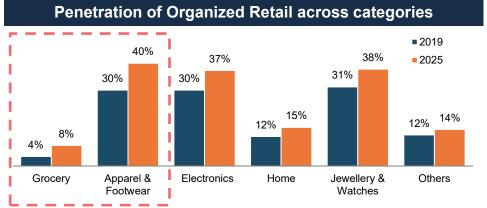












Organized retail market size to reach USD 235bn in 2025E by growing at 18% CAGR¹

Source: Technopak Research & Analysis | ___ _ Company focus areas





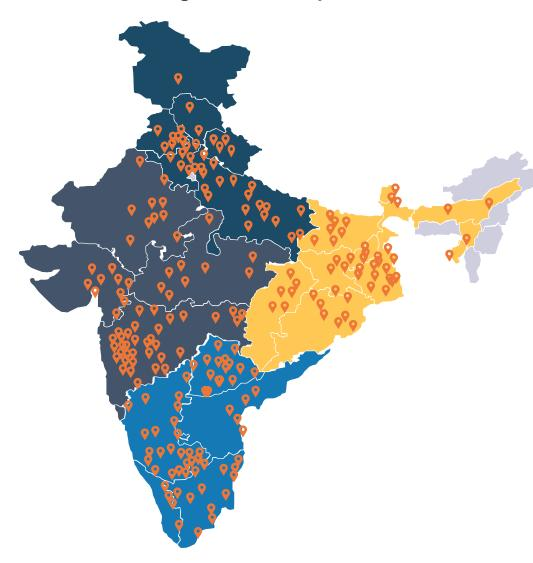




Entrenched Consumer-centric National Platform



India's leading multi format pan India retailer



Unmatched scale







Leading market position #1

Organized Retail Player

In food, grocery and general merchandise

Leading position

In fashion retail

Market leading brands



Among the top 40 most valuable brands in India²













432 cities across 29 states¹

Note: All data as of Sep-19; 1 Including union territories; 2 By Interbrand India









Diversified Multi-format High Margin Business Model



Large format

Small format

Others



fbb









Marquee hypermarket brand

 Affordable fashion for young customers Convenient neighbourhood store offering daily essentials Consumer durables and electronics chain Gourmet supermarket in premium locations

Low and middleincome consumers

Low and middleincome consumers Low and middleincome consumers Middle to highincome consumers High-income consumers

 Focus on customer service, wide assortment of products and next generation layouts Initiatives to target millennials and improve online presence Increasing focus on customer engagement and a strong digital platform, including app-based ordering Focus on lifestyle solutions based on customer needs Focus on premium food and kitchen accessories













Deliver higher margins

Better control over quality / pricing

Better control of supply chain

Efficient inventory management and a wider assortment

Efficiently match demand with SKUs





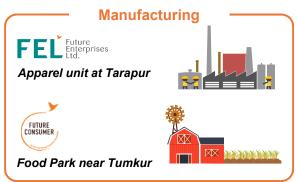


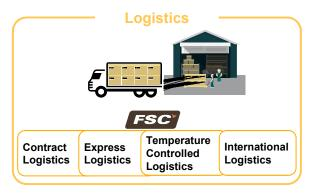
Massive Network Effect Across The Group



A well-established comprehensive platform that encompasses end-to-end control of value chain







Fully Integrated Across the Value Chain Across Group Entities







Equity infusion from promoters

2015: Rights issue of INR 16,000 mn

2015: Preferential issue of warrants worth INR 2,000 mn to promoters

2019: Subscription to warrants worth INR 20,000 mn (INR 5,000 mn already received in April 2019)











Diverse & Strong Board of Directors & Management





Kishore Biyani Managing Director

Founder and Group CEO of Future Group. Has over 25 years experience and is known as the pioneer of modern retail industry in India. Led the Group's emergence as India's leading player catering to the entire basket of Indian consumers



Rahul Garg
Non-Executive Director

 Partner and Co-Head of India based Private Equity of Premji Invest. He leads investments in BFSI and Consumer/Retail sectors

 Holds an industry experience in varied financial service spectrum for over 18 years though corporates like Premji Invest and ICICI Bank Ltd.



Rakesh Biyani
Joint Managing Director

 Associated with Future Group for over 20 years.
 Led the management and expansion of the Group's flagship formats like 'Central' and 'Big Bazaar'



Ravindra Dhariwal Independent Director

 Senior Advisor to TPG India and brings with him the experience of 39 years of building consumer business all over the World

 Previously associated with Bennett & Colemon & Co. Ltd. as CEO, President of International News Media Association, Pepsico



Sridevi Badiga Independent Director

 Currently runs a cross border advisory practice in the Middle East. Previously she worked in Investment Banking and was part of GAP Inc's Corporate Finance Team

She holds an MBA degree from Kellogg School of Management



Gagan Singh Independent Director

 Previously CEO – Business (India) and Chairperson Sri Lanka Operations of Jones Lang LaSalle

 In past, has been associated with Benetton India, DCM International, Soaltee Group and Ranbaxy Laboratories



Shailendra Bhandari Independent Director

 Seasoned finance professional with 34 years of experience and an impressive track record of accomplishments.

 His areas of expertise include Banking, Private Equity and Mutual Funds













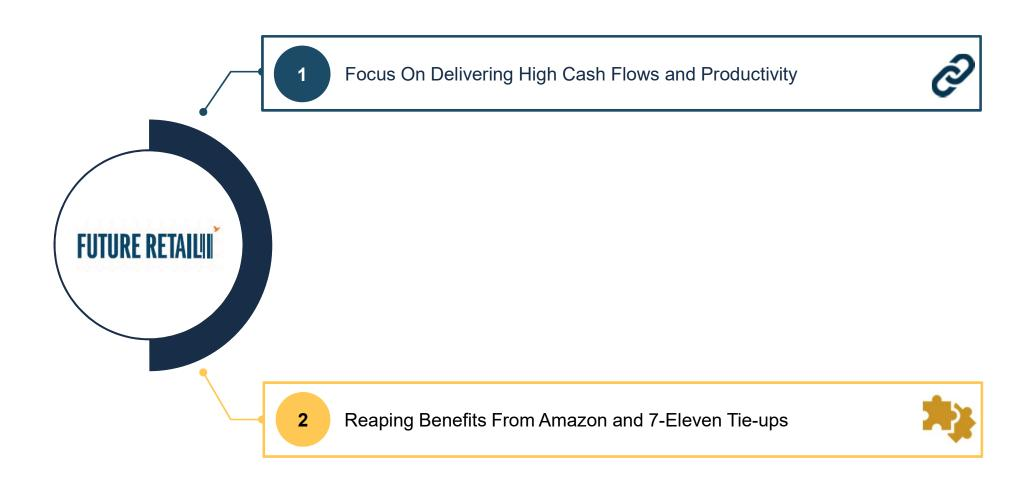


III. Future Retail Strategy











Focus On Delivering High Cash Flows and Productivity



Immediate execution targets

"Lean and Nimble": Driving business efficiencies

- **Significant cost-saving initiatives in progress** across store rental renegotiations, store opex reduction, lower employee costs, leaner & targeted marketing spends, process automation at corporate HQ
- Shutting down unprofitable stores across small format already in progress

"More from the same": Large format SSSG growth and margin expansion

- Driving SSSG growth through existing store network though leadership in key cities, aligning assortment more closely with customer needs and driving better loyalty
- Gross margin expansion in Large format through better pricing / markdown management

"Business model enhancements": Small format breakeven in near term

- Shut all unprofitable stores and stores outside delivery network
- Optimize remaining network with no net space addition
- Focus on growth in core markets (Punjab, NCR) to deliver sustained healthy SSSG





Focus On Delivering High Cash Flows and Productivity



Immediate execution targets

- No new net space addition across small format stores
- No acquisitions only organic growth
- Minimal maintenance capex store renovation journey now complete
- Revenue per sq. ft. growth through sustained healthy SSSG in large format
- GM expansion through better markdown management and product mix
- EBITDA expansion through cost efficiencies
- Shutting unprofitable stores across large and small format

Strong cash flow generation

- Efficient inventory management
- Tight working capital management lower inventory days every year through sharper buying, cutting long tail of SKUs and supply chain initiatives
- Target to realize the balance equity upside







Reaping Benefits From Amazon and 7-Eleven Tie-ups

Near-to-medium term targets



- In August 2019, FRL announced its partnership with Amazon that provides a **first mover advantage** to the Company as it takes the path to become **truly omni-channel** and positions itself **strongly against its competition**
- Amazon agreed to acquire 49% stake in Future Coupons Private Limited, one of the promoter holding entities of FRL, with an option to acquire the entire stake in the future
- Amazon has been granted a call option which allows Amazon to acquire all or part of Promoters' shareholding in FRL, and is exercisable between the 3rd to 10th years
- The partnership brings together **massive synergies**

7-Eleven Franchise Arrangement

- In February 2019, FRL entered into an **80-years franchisee agreement** with 7-Eleven to bring 7-Eleven's convenience chain format to India
- 7-Eleven is world's largest convenience chain with more than 67,000 stores across 17 countries globally and known for its iconic brands such as Slurpee, Big Bite and Big Gulp
- The growth and expansion of 7-Eleven will be an important part of **growing FRL's food and FMCG brands** and in bringing new services, formats and conveniences for customers
- A dedicated team has been set up to bring together the best practices of 7-Eleven and FRL's understanding of India, to create the best proposition and offerings for customers









IV. Financial Overview



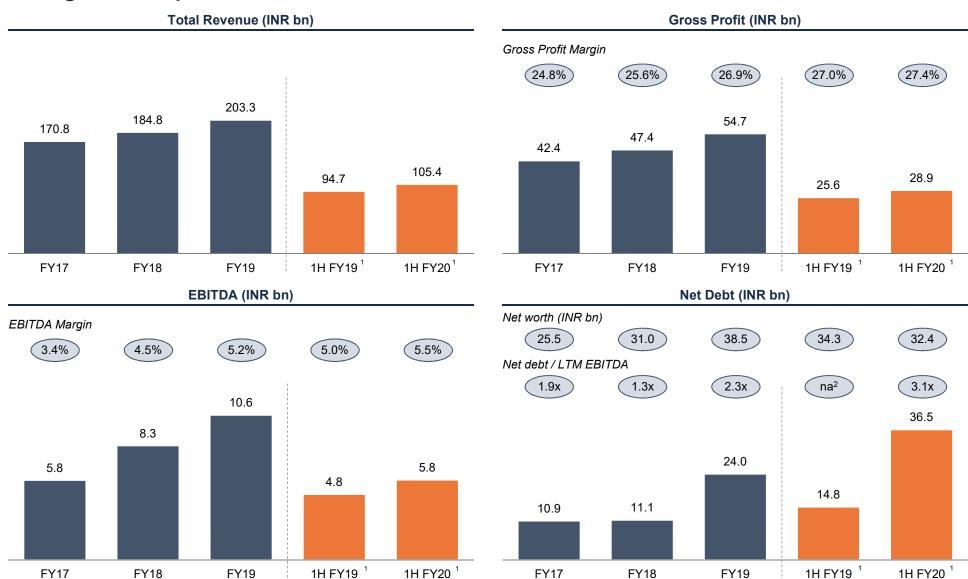




Financial Overview



Strong financial profile



Note: Financials for FY ended Mar 2019 are not comparable with previous years, due to effect given to demerger of Home Retail Business undertaking to Praxis Home Retail Limited and vesting of demerged Retail Undertaking of Hypercity Retail (India) Limited with the Company at different period of times during the previous years and in the financial year under review









¹ Like to like basis (without IND AS 116)

² Like to like basis 1H FY19 net debt / LTM EBITDA is na

